
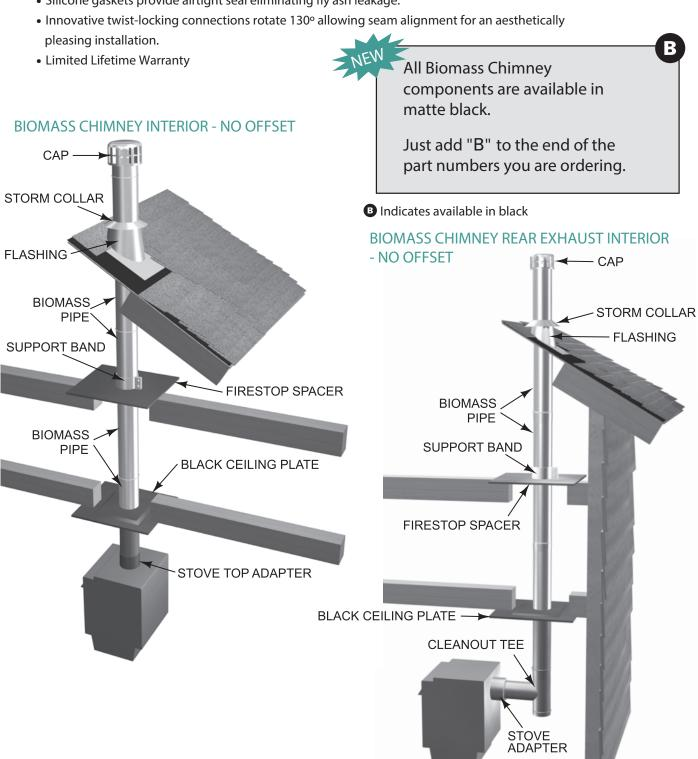
NEW PREMIUM BIOMASS

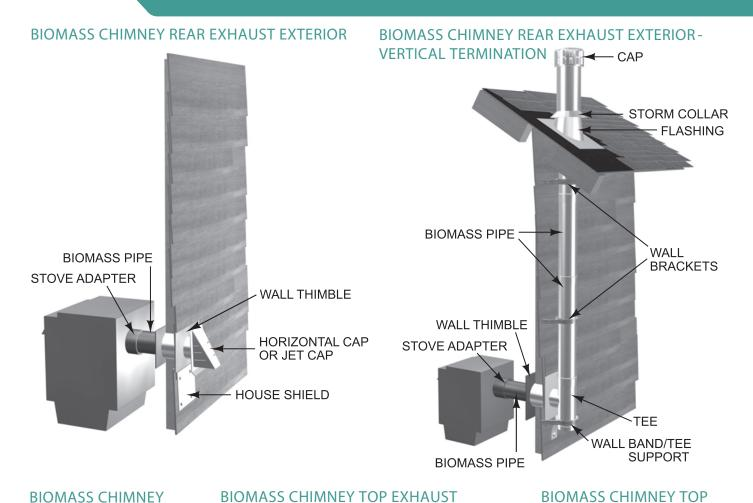


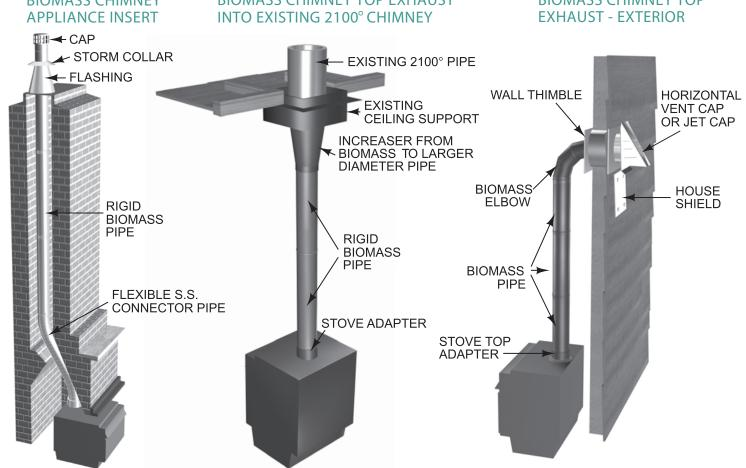
Type L Biomass Chimney

For use with biomass fuels such as pellet, corn, wheat or other grassy and woody plants as specified by appliance manufacturers.

- Tested and Listed to UL641
- Pipe and fittings in 3" and 4" diameters.
- Factory-built double wall construction, using 444 stainless steel flue and galvanized steel outer casing.
- Continuous laser-welded inner flue and casing.
- 1" clearance to combustibles vent system, rated for continuous use of flue temperatures up to 570°.
- Silicone gaskets provide airtight seal eliminating fly ash leakage.








RIGID PIPE LENGTHS – B48, B36, B24, B12, B6

B



444 stainless steel liner. Galvanized casing. 1" clearance to combustibles,

| DIA. | OD | 6" | 12" | 24" | 36" | 48" |
|------|------|----|-----|-----|-----|-----|
| 3" | 3.5" | Х | Х | Х | Х | Χ |
| 4" | 4.5" | Χ | X | Χ | Х | Х |



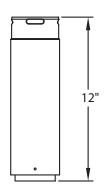
Note: Pipe overlaps 1½" when joined together. Assembled length is 1½" less than listed length.

ADJUSTABLE LENGTH PIPE - B12A

B

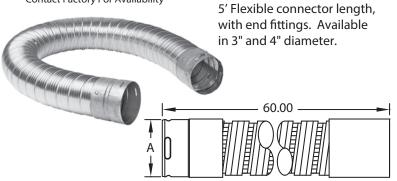
Adjustable length B12A is used when fixed pipe lengths are inappropriate. Adjustable from 4" to 8".





S.S FLEXIBLE CONNECTOR* - BFXC

*Contact Factory For Availability



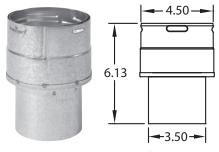
25' S.S. FLEX COIL - PFLX

3 2 h a a s h

3" and 4" diameter x 25' coils of special hi-temperature and acid resistant 316 stainless steel. Easily handled. Very flexible.

3" to 4" INCREASER - 3BI4

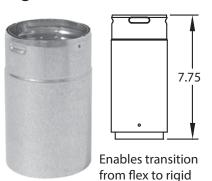




Provides transition from 3" to 4" diameter pipe

MALE FLEX ADAPTER – B4A

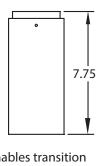
B



pipe.

FEMALE FLEX ADAPTER –B4FA

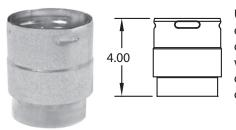




Enables transition from appliance or rigid pipe to flex pipe.

STOVE ADAPTER - STANDARD - BSA

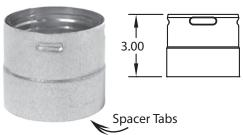
٣



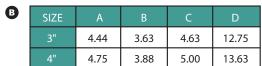
Use as a connector between stove exhaust collar and the positive twist lock of biomass chimney pipe. Order BSA when O.D. of exhaust collar is a true 3" or 4" dimension. Order BSAU when collar is less than 3" or 4" diameter.

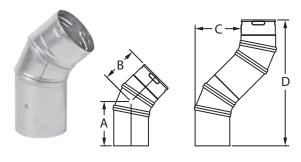
STOVE ADAPTER – UNIVERSAL – BSAU





45° ELBOW – B45L

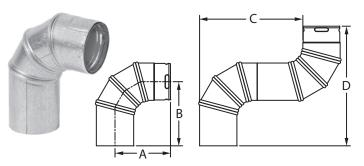




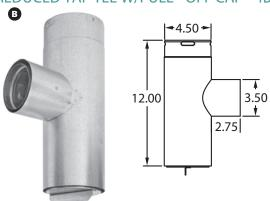
90° ELBOW - B90L

B

| SIZE | А | В | С | D |
|------|------|------|------|-------|
| 3" | 4.44 | 3.63 | 4.63 | 12.75 |
| 4" | 4.75 | 3.88 | 5.00 | 13.63 |

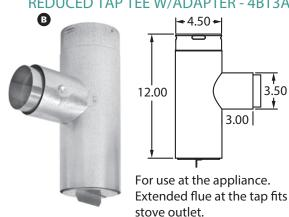


REDUCED TAP TEE W/PULL - OFF CAP - 4BT3

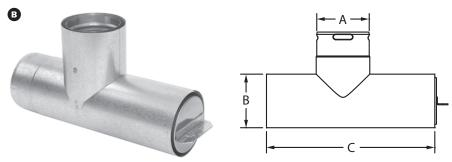


Use tee to transition from horizontal to vertical inside or to an exterior chimney that is mounted to a tee support.

REDUCED TAP TEE W/ADAPTER - 4BT3A



HORIZONTAL CLEANOUT TEE W/TWIST - OFF TEE CAP - BCT



| SIZE | А | В | С |
|------|------|------|-------|
| 3" | 3.50 | 3.50 | 11.00 |
| 4" | 4.50 | 4.50 | 12.00 |




TWIST - OFF TEE CAP - BCTC

2.63

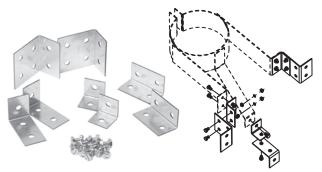
This part number applies when tee cap is sold separately.

COMBINATION WALL BAND/TEE SUPPORT - PWBS

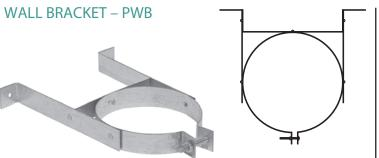


Provides exterior, vertical/lateral support for chimney. Maximum height of chimney which can be supported is 30ft.

SUPPORT ADJUSTMENT KIT - PWAS

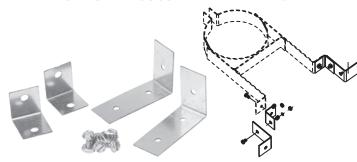


Enables adjustment of standard wall support (PWBS) from minimum 3" to maximum 5".




Used to provide lateral support while maintaining proper clearance. Recommended spacing is 6ft. between bands above the starting point.

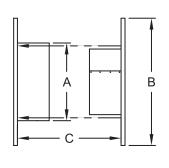
WALL BRACKET ADJUSTMENT KIT - PWBA



Enables adjustment of standard wall brackets (PWB) from minimum 3" to maximum 5".

WALL THIMBLE - PWT



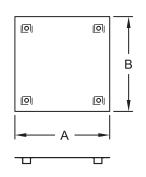


| SIZE | А | В | С |
|------|------|-------|--------------|
| 3" | 6.12 | 10.13 | 5.00 TO 9.50 |
| 4" | 7.12 | 10.13 | 5.00 TO 9.50 |

Provides the proper clearance for the pellet/corn pipe when it passes through a combustible wall.

HOUSE SHIELD - PHS



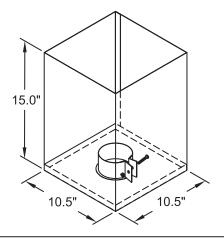


| SIZE | А | В |
|------|-------|-------|
| 3" | 12.00 | 18.00 |
| 4" | 12.00 | 18.00 |

Used in horizontal vent applications to provide additional protection from discharge.

ROOF SUPPORT – PRS

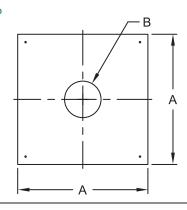




For use on open beamed pitched roofs or ceilings. Includes trim pieces for finishing out installation, also includes support band.

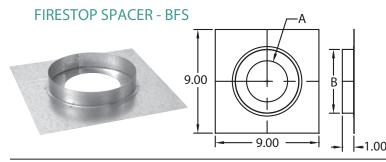
BLACK CEILING PLATE - PCP





| SIZE | А | В |
|------|-------|------|
| 3" | 17.50 | 3.63 |
| 4" | 17.50 | 4.63 |

Used as an exposed surface trim piece where biomass chimney passes through a floor or ceiling.

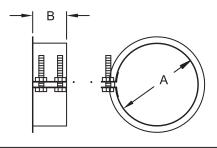


| SIZE | А | В |
|------|------|------|
| 3" | 3.56 | 5.50 |
| 4" | 4.56 | 6.50 |

Provides proper clearance where biomass chimney passes through a floor or the ceiling. Serves as a support plate for the support band (sold separately).

SUPPORT BAND - PSB

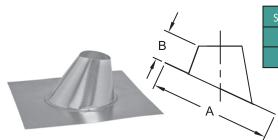




| SIZE | А | В |
|------|------|------|
| 3" | 3.56 | 1.50 |
| 4" | 4.56 | 1.50 |

Used to support the biomass chimney as it passes through the firestop spacer or roof support. This piece typically sits on top of the firestop spacer or inside the roof support.

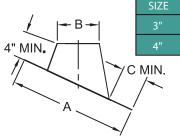
STANDARD FLASHING - PF



| SIZE | А | В |
|------|-------|------|
| 3" | 17.00 | 6.00 |
| 4" | 17.00 | 6.00 |

Fits roof pitches from 2/12 to 5/12.

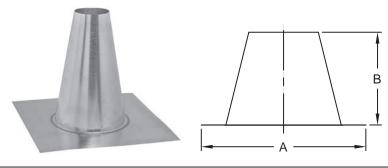
HIGH PITCH FLASHING - PF12



| SIZE | А | В | С |
|------|-------|------|------|
| 3" | 19.50 | 3.50 | 4.00 |
| 4" | 22.50 | 4.50 | 5.75 |

Fits roof pitches from 6/12 to 12/12.

TALL CONE FLASHING - PFT

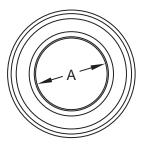


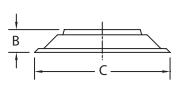
| SIZE | Α | В |
|------|-------|-------|
| 3" | 15.00 | 11.75 |
| 4" | 15.00 | 11.75 |

Fits roof pitches from 0/12 to 2/12

STORM COLLAR – PSC





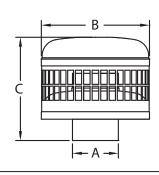


| SIZE | А | В | C |
|------|------|------|------|
| 3" | 3.53 | 1.13 | 6.25 |
| 4" | 4.53 | 1.13 | 7.25 |

Used in combination with the flashing to ensure water-tight installation. Slips around pipe above the flashing.

VERTICAL VENT CAP - BRC



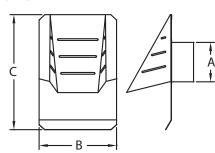


| SIZE | А | В | С |
|------|------|------|------|
| 3" | 3.50 | 8.25 | 7.88 |
| 4" | 4.50 | 8.25 | 7.88 |

Stainless steel cap guards against rain, snow, and down drafts. Helps provide proper venting action. Attractive design enhances appearance.

HORIZONTAL VENT CAP - BHC



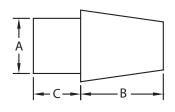


| SIZE | Α | В | С |
|------|------|------|-------|
| 3" | 3.50 | 7.00 | 10.00 |
| 4" | 4.50 | 7.00 | 10.00 |

Stainless steel cap with birdscreen prevents entrance of pests and rain, and directs flue gasses away from dwelling.

HORIZONTAL JET CAP – BJC





| SIZE | А | В | С |
|------|------|------|------|
| 3" | 3.50 | 5.25 | 3.00 |
| 4" | 4.50 | 5.25 | 3.00 |

Jet cap directs flue gas away from dwelling.



800-835-2830